# Elevated CO<sub>2</sub> lessens predation of *Chrysopa sinica* on *Aphis gossypii*

# Feng Gao<sup>1</sup>, Fajun Chen<sup>2</sup> & Feng Ge<sup>1</sup>\*

<sup>1</sup>State Key Laboratory of Integrated Management of Pest Insects and Rodents, Institute of Zoology, Chinese Academy of Sciences, Beijing 100101, China, and <sup>2</sup>Department of Entomology, Nanjing Agricultural University, Nanjing, China

Accepted: 11 January 2010

*Key words*: cotton aphid, development, survival rate, predatory ability, successive generation, Neuroptera, Chrysopidae, Hemiptera, Aphididae

# Abstract

Most studies on the effects of elevated atmospheric CO2 on organisms have focused on the performance of plants or herbivores. Few reports have examined the impact on the ability of predators at the third trophic level. In this experiment, we made use of open-top chambers to quantify the effects of elevated CO<sub>2</sub> on growth, development, and predatory ability of two successive generations of Chinese lacewing, Chrysopa sinica (Tjeder) (Neuroptera: Chrysopidae), feeding on cotton aphids, Aphis gossypii (Glover) (Hemiptera: Aphididae), which were reared on cotton, Gossypium hirsutum L. (Malvaceae), grown under elevated CO<sub>2</sub> (double ambient vs. ambient). Higher atmospheric CO<sub>2</sub> concentrations reduced the duration of larval development and the survival rate of pupae, and caused decreased weight in adult female C. sinica, but had no significant effects on survival rate of each larval stage, female adult fecundity, egg hatch rate, or adult life span. The predatory ability of larvae in the third instar and the total larval stage of C. sinica that fed on A. gossypii were significantly lower in elevated CO<sub>2</sub> environments. The number of aphids consumed by first-generation lacewing population did not change significantly with different CO<sub>2</sub> treatments; however, significantly fewer aphids were consumed by the second generation of the lacewing population with elevated CO<sub>2</sub>. We speculate that A. gossypii may become a more serious pest under an environment with elevated CO<sub>2</sub> concentrations because of the reduced predatory ability of C. sinica on A. gossypii.

# Introduction

The Fourth Assessment Report of the Intergovernmental Panel on Climate Change (IPCC, 2007) noted that the global atmospheric concentration of carbon dioxide has increased markedly from pre-industrial levels of about 280 to 379 p.p.m. in 2005 as a result of human activities. The annual increase in carbon dioxide concentration was larger during the last 10 years (1995–2005; average: 1.9 p.p.m. year<sup>-1</sup>) than it had been since the commencement of continuous direct atmospheric measurements (1960–2005; average: 1.4 p.p.m. year<sup>-1</sup>), although there is year-to-year variability in growth rates (IPCC, 2007).

Profound impacts on individual species and communities in agro-ecosystems are expected in the presence of elevated  $CO_2$  levels, both as a direct result of the 'fertilizing' effect of atmospheric CO<sub>2</sub> enrichment on plant growth and, indirectly, from the effect on host plants cascaded to higher trophic levels through food chains (Stiling et al., 2002). As foliar C:N ratios increase, insect herbivores exhibit compensatory increases in the foliar consumption rate, reduced larval growth, and lower populations (Masters et al., 1998). However, insect responses to elevated CO<sub>2</sub> may depend on both host plants and herbivore species (Bezemer & Jones, 1998). Most research on CO<sub>2</sub> concentrated on the performance of plants and herbivorous insects under elevated levels of atmospheric CO<sub>2</sub> (Awmack et al., 1997; Bezemer & Jones, 1998; Stacey & Felowes, 2002). Few studies have explored the impact of elevated levels of atmospheric CO2 on natural enemies (predators and/or parasitoids) at the third trophic level (e.g., Chen et al., 2005a). Some studies have suggested that the effect of elevated CO2 on the third trophic level is either weak or non-existent (Salt et al., 1995; Stacey & Felowes, 2002). However, in our previous research we found that elevated CO<sub>2</sub> concentrations significantly prolonged the duration of the total larval stage for the lady beetle, Propylaea japon-

© 2010 The Authors *Entomologia Experimentalis et Applicata* **135:** 135–140, 2010 Journal compilation © 2010 The Netherlands Entomological Society

<sup>\*</sup>Correspondence: Feng Ge, State Key Laboratory of Integrated Management of Pest Insects and Rodents, Institute of Zoology, Chinese Academy of Sciences, Beijing 100101, China. E-mail: gef@ioz.ac.cn

*ica* (Thunberg), when fed cotton aphids, *Aphis gossypii* (Glover) (Hemiptera: Aphididae), reared under elevated  $CO_2$  (Gao et al., 2008). On the contrary, the duration of the fourth instar, the total larval stage, and the pupal stage of the lady beetle, *Leis axyridis* (Pallas), was significantly shortened when fed *A. gossypii* reared under elevated  $CO_2$  levels (Chen et al., 2005a). Moreover, elevated  $CO_2$  concentrations could enhance consumption of cotton aphids, *A. gossypii*, by *L. axyridis* (Chen et al., 2005a). However, how much the predatory ability of natural enemies changes under considered one of the most important components of integrated pest management (IPM), so it is clear that the responses of natural enemies to elevated  $CO_2$  need to be examined closely (Chen et al., 2007).

The predatory Chinese green lacewing, Chrysopa sinica (Tjeder) (Neuroptera: Chrysopidae), is a major biological control agent of the cotton aphid, A. gossypii, in northern China (Ge & Ding, 1996). Chrysopa sinica prefers to consume aphids during its larval stage, and then consumes pollen, nectar, and insect eggs during its adult stage (Li, 2000). Su & Gao (2007) reported its growth rate and anticipated longevity when feeding on A. gossypii. Hu et al. (1994) observed that third-instar C. sinica can consume about 137 aphids  $day^{-1}$  in the field. Gao et al. (2007) found that C. sinica was able to consume 627 3-day-old aphids during the larval stage in a laboratory setting. However, no studies have examined the predatory ability of C. sinica on cotton aphids under elevated CO<sub>2</sub> levels. Moreover, despite the recognized need for long-term studies (Lindroth et al., 1995), to date, few studies have been published that evaluate the predatory ability of C. sinica for more than one generation.

This study was designed to quantify the effect of elevated  $CO_2$  on the predatory efficiency of *C. sinica* at the third trophic level for the first and subsequent potential generations. The specific objectives were: (1) to estimate the effects of elevated  $CO_2$  on development, reproduction, and survivorship of *C. sinica* in different developmental stages through their interactions with other members of the food chain, and (2) to quantify the predatory ability and potential predatory consumption of cotton aphids by *C. sinica* in an elevated  $CO_2$  environment.

# **Materials and methods**

#### CO<sub>2</sub> levels

This experiment was carried out using eight open-top chambers (OTCs;  $1.63 \times 4.2 \times 2.4$  m) in Sanhe County, Hebei Province, China ( $35^{\circ}57'$ N,  $116^{\circ}47'$ E). Two levels of atmospheric CO<sub>2</sub> concentration were continuously applied, i.e., current ambient level (about  $375 \ \mu l \ l^{-1}$ ) and

double-ambient level (750  $\mu$ l l<sup>-1</sup>), which represents the predicted level in about 100 years (IPCC, 2007). Four OTCs were used for each CO<sub>2</sub> level. During the period from seedling emergence to cotton harvesting, CO<sub>2</sub> concentrations were monitored 24 h per day and adjusted with an infrared CO<sub>2</sub> analyzer (Ventostat 8102; Telaire Company, Goleta, CA, USA). Details of the automatic-control system of CO<sub>2</sub> and the OTCs are provided by Chen & Ge (2004) and Chen et al. (2005a,b).

#### **Cotton cultivation**

The cotton, *Gossypium hirsutum* L. (Malvaceae), cultivar 'Simian-3' (SM-3) was planted in white plastic pots (15 cm diameter, 17 cm high) filled with 8:3:1 (by volume) loam:cow dung:earthworm frass. Forty pots were randomly placed in each chamber and re-randomized once a week to minimize positional effects. Cotton plants were planted on 3 May 2006. No chemical fertilizers or insecticides were used and throughout the experiment the tops of all the OTCs were covered with netting to prevent insect movement.

# Insects

*Chrysopa sinica*, collected from cotton fields in Sanhe County, Hebei Province, China was reared in the laboratory (at L14:D10,  $27 \pm 1$  °C, and  $75 \pm 2\%$  r.h.) for at least two generations and was supplied with aphids fed on SM-3 cotton. Cotton aphids were collected from the same fields and reared in the laboratory for at least two generations, and then transferred to cotton plants in two separate climatic chambers and maintained for at least four generations.

#### **Experimental observations**

Fifteen newly hatched larvae of *C. sinica* were individually reared on *A. gossypii* fed on leaves from cotton plants grown in OTC. These leaves were placed with larvae in glass tubes (4 cm diameter, 8 cm deep) in each OTC with 375 and 750  $\mu$ l l<sup>-1</sup> CO<sub>2</sub> every 12 h. The tubes were covered with nylon netting to insure an equilibrium CO<sub>2</sub> concentration inside and outside the tube as described by Gao et al. (2008). Twenty uniformly sized third-instar aphids (0.223 ± 0.002 mg individual<sup>-1</sup>) fed on leaves from the cotton plants grown in OTC. They were placed every 12 h onto the fresh leaves to act as prey for first-instar lacewings. Similarly, 100 aphids were supplied daily for second-instar, and 250 aphids for third-instar *C. sinica*.

Dead and uneaten aphids in each tube were removed every 12 h. The number of aphids eaten by lacewing larvae in each tube was recorded every 12 h. The number of molting and dead lacewing larvae in each tube was recorded at 8-h intervals. Cotton leaves were replaced every day with fresh leaves from cotton plants grown in OTC. *Chrysopa sinica* adults were weighed immediately after pupal eclosion using a Cahn 20 automatic electro balance (Cahn, St. Louis, MO, USA). After the sex of *C. sinica* adults was determined, one male and one female lacewing from the same treatment were placed together in a larger glass container (6 cm in diameter, 8 cm deep) to allow them to mate and lay eggs. The number of eggs laid in each container was recorded every 12 h until the adults died and hatching was completed.

#### **Population predatory ability**

The population predatory ability of *C. sinica* reared on *A. gossypii* was estimated using the number of cotton aphids consumed by *C. sinica*:

Number of cotton aphids consumed by the first generation of *C. sinica* = initial number of larval individuals of the first generation  $\times$  larval survival rate  $\times$  number of cotton aphids consumed per larva at each stage.

The impact of small changes in several varied metrics of performance may be difficult to intuit, we therefore calculated the 'potential aphids consumed' as a variable that integrates the impacts of these varied metrics into an overarching response as following:

Potential number of cotton aphids consumed by the next (second) generation of *C. sinica* = number of cotton aphid consumed by the first generation  $\times$  survival of female  $\times$  eggs laid per female  $\times$  hatch rate.

#### Statistical analysis

One-way ANOVAs (SAS 6.12; SAS Institute, Cary, NC, USA) were used to analyze the effect of  $CO_2$  level (ambient vs. elevated) on the number of prey consumed by *C. sinica* and life parameters of *C. sinica* (life span, survival rate of lacewing larval stage, adult weight, eggs laid per female, hatching rate). Values were ln or arcsine transformed where appropriate to normalize variance in the data. Means were compared using the least significant difference (LSD) test at  $\alpha = 0.05$ .

# Results

#### Developmental time of immature Chrysopa sinica

A significantly shorter developmental duration of firstinstar *C. sinica* was observed in the elevated compared to the ambient CO<sub>2</sub> environment ( $F_{1,6} = 5.35$ , P = 0.01). The developmental duration of *C. sinica* was significantly longer in the third-instar ( $F_{1,6} = 4.43$ , P = 0.032) and pupal stage ( $F_{1,6} = 16.50$ , P<0.001) in elevated compared to ambient CO<sub>2</sub> levels (Figure 1).

### Survival rate of immature Chrysopa sinica

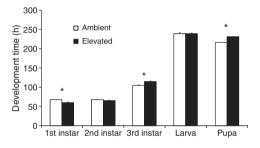
Significantly lower pupal survival was observed under elevated compared to ambient  $CO_2$  levels ( $F_{1,6} = 4.58$ , P = 0.03). However, no significant effects were found in the survival rates of first, second, or third instars, or total larval plus pupal stages (Figure 2).

### Life history parameters of adult Chrysopa sinica

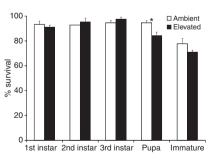
Adult females weighed less ( $F_{1,6} = 7.89$ , P = 0.006) and males lived shorter ( $F_{1,6} = 5.45$ , P = 0.009) under elevated levels of CO<sub>2</sub> than on ambient levels of CO<sub>2</sub>. CO<sub>2</sub> concentration did not affect life span of adult females, weight of adult males, nor fecundity or egg hatching rate in a significant way (Table 1).

#### Aphid consumption per larva under elevated and ambient CO<sub>2</sub> levels

The number of aphids consumed per larva by third instars ( $F_{1,6} = 9.87$ , P = 0.003) and by the entire larval stage ( $F_{1,6} = 5.06$ , P = 0.012) was significantly lower under



**Figure 1** Stage-specific development time (mean + SE) of *Chrys-opa sinica* larvae and pupae reared on cotton-fed *Aphis gossypii* in ambient and elevated CO<sub>2</sub>. \*Indicates a significant difference between CO<sub>2</sub> treatments within a developmental stage (LSD test: P<0.05).



**Figure 2** Survival rate (mean + SE) of immature *Chrysopa sinica* reared on *Aphis gossypii* under elevated or ambient  $CO_2$  levels. \*Indicates a significant difference between  $CO_2$  treatments within a developmental stage (LSD test: P<0.05).

CO <sub>2</sub> levels	
375 p.p.m.	750 p.p.m.
47.3 ± 1.1a	$46.8 \pm 0.1a$
$34.6 \pm 0.7a$	$31.5 \pm 0.4b$
$16.7 \pm 0.9a$	$12.8\pm0.8b$
$10.2 \pm 0.2a$	$9.6 \pm 0.4a$
$675.4 \pm 20.8a$	642.4 ± 2.1a
69.9 ± 1.4a	$71.5\pm2.3a$
	$\frac{2}{375 \text{ p.p.m.}}$ $\frac{47.3 \pm 1.1a}{34.6 \pm 0.7a}$ $16.7 \pm 0.9a$ $10.2 \pm 0.2a$ $675.4 \pm 20.8a$

**Table 1** Mean ( $\pm$  SE) weight (mg), life span (days), and fecundity of adults, and egg hatching rate of *Chrysopa sinica* supplied with *Aphis gossypii* reared on cotton leaves under ambient and elevated CO<sub>2</sub> levels

Means within a row followed by different letters are significantly different (LSD test: P<0.05).

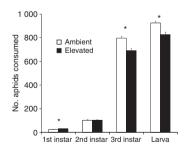
elevated than under ambient concentrations. However, significantly more aphids were consumed individually by first-instar *C. sinica* under high  $CO_2$  levels than under low  $CO_2$  levels ( $F_{1,6} = 4.88$ , P = 0.011) (Figure 3).

#### Predatory ability of larval Chrysopa sinica on Aphis gossypii

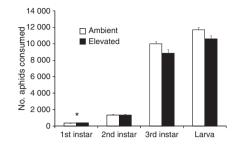
When integrating aphid consumption per larva and population abundance, consumption of aphids was significantly higher in the first-instar population of *C. sinica* placed in elevated  $CO_2$  concentrations ( $F_{1,6} = 5.13$ , P = 0.02). However,  $CO_2$  concentrations did not affect population predatory ability in the second or third instars, or in the entire larval stage (Figure 4).

# Potential predatory ability of larval Chrysopa sinica on Aphis gossypii in next generation

No significant effects were shown on potential predatory ability in subsequent generation populations of first and second instars of *C. sinica* (Figure 5). However, the



**Figure 3** Consumption of cotton aphids (mean number  $\pm$  SE) by each instar separately and all instars together for individual *Chrysopa sinica* under ambient and elevated CO<sub>2</sub> levels. \*Indicates a significant difference between CO<sub>2</sub> treatments within a developmental stage (LSD test: P<0.05).

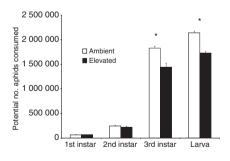


**Figure 4** Total number (mean + SE) of aphids consumed by each instar separately and all instars together of the first generation of *Chrysopa sinica* under ambient and elevated  $CO_2$  levels. \*Indicates a significant difference between  $CO_2$  treatments within a developmental stage (LSD test: P<0.05).

potential population predatory ability of third instars ( $F_{1,6} = 6.33$ , P = 0.004), and that of the whole larval stage ( $F_{1,6} = 15.81$ , P<0.001) of *C. sinica* raised on *A. gossypii* was reduced significantly when CO<sub>2</sub> concentrations were doubled compared to ambient.

#### Discussion

The current data clearly demonstrated that the elevated  $CO_2$  level resulted in prolonged duration at both (thirdinstar) larval and pupal stage when *C. sinica* were fed *A. gossypii*. These observations are consistent with previous reports (Gao et al., 2008). The duration of the first instar of *C. sinica*, however, was significantly shortened under elevated  $CO_2$ . Roth & Lindroth (1995) reported that the effects of *Cotesia melanoscela* (Ratzeburg) on the performance of the gypsy moth, *Lymantria dispar* L., were not significantly affected by changes in the  $CO_2$  level. Salt et al. (1995) also indicated that predators generally were not affected by high  $CO_2$  levels in a free air  $CO_2$  enrichment (FACE) experiment with *Pegomya euphorbiae* (Kieffer). Chen et al. (2005a) reported a significantly shorter



**Figure 5** Estimations of potential population predatory ability of the second generation of *Chrysopa sinica* reared on *Aphis gossypii* fed on cotton under ambient and elevated  $CO_2$  levels. \*Indicates a significant difference between  $CO_2$  treatments within a developmental stage (LSD test: P<0.05).

duration of total larval and pupal stage for *L. axyridis* fed *A. gossypii* reared under elevated  $CO_2$ . Obviously the responses of insectivores to levels of elevated  $CO_2$  are species-specific.

The survival of natural enemies of herbivorous species will be affected by high CO2 conditions (Coviella & Trumble, 1999). For example, Roth & Lindroth (1995) observed that parasitoid mortality increased under elevated CO<sub>2</sub> conditions, suggesting that natural enemies may kill fewer insects under the high CO<sub>2</sub> levels that are expected in the near future. Gao et al. (2008) found that no significant differences in survival and lifetime fecundity of P. japonica maintained under various concentrations of CO<sub>2</sub> occurred. Our results indicated that pupal survival rate was significantly lower at elevated CO<sub>2</sub>, but no significant differences were observed in the survival rate of first, second, and third instars, or total immature stage of C. sinica. Survival of natural enemies depends on their survival during various stages and the condition of their hosts. Marcel & Andreas (2003) suggested that insect fecundity responses to elevated CO<sub>2</sub> appear to be species-specific. Buse et al. (1998) found that the winter moth, Operophtera brumata L., produced more eggs when reared on oak, Quercus robur L., leaves grown under elevated CO2 conditions. However, other studies (Fajer et al., 1989; Brooks & Whittaker, 1998; Marcel & Andreas, 2003) have reported no effects of elevated CO<sub>2</sub> on the fecundity of herbivorous insects.

Our results clearly demonstrated that fecundity of C. sinica did not differ significantly when CO<sub>2</sub> concentration was doubled as compared with the ambient condition. Differences in the fatty acid content of aphids, which are influenced by their host plant, may affect survival, growth, and development of aphidophages (Kaplan et al., 1986; Giles et al., 2001; Du et al., 2004; Gao et al., 2008). Scriber (1982) and Masters et al. (1998) suggested that most herbivorous insects exhibit reduced growth, survival, and density, presumably due to an increasing foliar C:N ratio. Although we have not ascertained the biochemistry of aphids and cotton in this experiment, our previous studies indicated that increase in the C:N ratio in foliage and decrease in foliar N of cotton plants, which usually correlate with both N content of phloem sap and aphid performance, resulted in reduction of soluble protein in sapfeeding A. gossypii under elevated CO2 (Chen et al., 2005a,b). Additionally, the percentage free fatty acids in A. gossypii decreased as atmospheric CO<sub>2</sub> concentration increased (Gao et al., 2008). We speculate that the nutrient imbalance of cotton aphids reared under elevated CO<sub>2</sub> conditions, i.e., reduced soluble protein and free fatty acids, may have primarily resulted in faster larval development, lower pupal survival, and lighter adult females.

The effect of elevated CO<sub>2</sub> levels on plant-herbivore interactions may further influence the predator's characteristics. Our previous research found that larvae of H. axyridis consumed more A. gossypii fed elevated CO2grown cotton plants and speculated that the lady beetle is thus compensating for the reduced soluble protein in the cotton aphid due to the decrease in foliar N (Chen et al., 2005a). In this study, single generation and subsequent generation analyses have provided a clearer picture of the dynamic predation responses of C. sinica to elevated levels of CO<sub>2</sub>. Predatory ability per third-instar lacewing and per total larval stage fed A. gossypii raised under elevated CO<sub>2</sub> concentrations were significantly reduced compared to those fed A. gossypii raised under ambient conditions. Although, predatory consumption of the first lacewing generation was apparently not affected under elevated CO2, reduced predatory ability per larva, lower pupal survival rate, and lower adult female weight resulted in significant decreases in potential predatory consumption in the subsequent generation of the lacewing population under elevated CO2. Our previous studies showed that a greater proportion of aphids colonized on cotton plants taken from elevated CO<sub>2</sub> treatments, and the marginal increase in colonization resulted in significantly higher aphid offspring density (Chen & Ge, 2004; Chen et al., 2005a). As the population abundance of A. gossypii markedly increased under elevated CO2 conditions, our results suggest that the predatory ability of C. sinica on A. gossypii will decrease, and damage caused by A. gossypii to cotton plants will increase when CO<sub>2</sub> concentrations are doubled.

As far as we know, this is the first report that quantifies the predatory ability of a natural enemy under elevated  $CO_2$  levels, in this case the first and potential successive generations of *C. sinica*. A more complete picture of the population dynamic consequences of these results could be obtained through the use of mathematical models of this interaction (Hoover & Newman, 2004). In this experiment, however, we just observed the predatory consumption of one lacewing generation. The fate of the predator depends not just on the nutritional value of the prey species, but also on prey population dynamics. It would be useful to measure lacewing development and predation over more than one generation when associated with prey population dynamics.

#### Acknowledgements

We are grateful to Mrs. Ding Yu Lei, Dean of the Beiai Science and Technology Center of Hebei Province for much help in field OTC experiments. This project was supported by 'National Basic Research Program of China' (973 Program) (No. 2006CB102006), National Key Technology R&D Program (2006BAD08A07-3-2 and 2008BADA5B01), and National Nature Science Fund of China (Nos. 30770382 and 30621003).

# References

- Awmack CS, Harrington R & Leather SR (1997) Host plant effects on performance of the aphid, *Aulacorthum solani* (Kalt.) (Homoptera: Aphididae) at ambient and elevated CO<sub>2</sub>. Global Change Biology 3: 545–549.
- Bezemer TM & Jones TH (1998) Plant-insect herbivore interactions in elevated atmospheric CO<sub>2</sub>: quantitative analysis and guild effects. Oikos 82: 212–222.
- Brooks GL & Whittaker JB (1998) Responses of multiple generations of *Gastrophysa viridula*, feeding on *Rumex obtusifolius*, to elevated CO<sub>2</sub>. Global Change Biology 4: 63–75.
- Buse A, Good JEG & Dury S (1998) Effects of elevated temperature and carbon dioxide on the nutritional quality of leaves of oak (*Quercus robur* L.) as food for the Winter Moth (*Operophtera brumata* L.). Functional Ecology 12: 742–749.
- Chen FJ & Ge F (2004) An experimental instrument to study the effects of changes in  $CO_2$  concentrations on the interactions between plants and insects CDCC-1 chamber. Entomological Knowledge 41: 37–40 (in Chinese).
- Chen FJ, Ge F & Parajulee MN (2005a) Impact of elevated CO<sub>2</sub> on tri-trophic interaction of *Gossypium hirsutum*, *Aphis gossypii*, and *Leis axyridis*. Environmental Entomology 34: 37–46.
- Chen FJ, Ge F & Su JW (2005b) An improved open-top chamber for research on the effects of elevated CO<sub>2</sub> on agricultural pests in field. Chinese Journal of Ecology 24: 585–590 (in Chinese).
- Chen FJ, Wu G, Parajulee MN & Ge F (2007) Impact of elevated CO<sub>2</sub> on the third trophic level: a predator *Harmonia axyridis* (Pallas) and a parasitoid *Aphidius picipes* (Nees). Biocontrol Science and Technology 17: 313–324.
- Coviella CE & Trumble JT (1999) Effects of elevated atmospheric carbon dioxide on insect-plant interactions. Conservation Biology 13: 700–712.
- Du L, Ge F, Zhu SR & Parajulee MN (2004) Effect of cotton cultivar on development and reproduction of *Aphis gossypii* (Homoptera: Aphididae) and its predator *Propylaea japonica* (Coleoptera: Coccinellidae). Journal of Economic Entomology 97: 1278–1283.
- Fajer ED, Bowers MD & Bazzaz FA (1989) The effects of enriched carbon dioxide atmospheres on plant-insect herbivore interactions. Science 243: 1198–1200.
- Gao F, Liu XH & Ge F (2007) Energy budgets of the Chinese green lacewing (Neuroptera: Chrysopidae) and its potential for biological control of the cotton aphid (Homoptera: Aphididae). Insect Science 14: 497–502.
- Gao F, Zhu SR, Du L, Parajulee MN, Kang L & Ge F (2008) Interactive effect of elevated CO<sub>2</sub> and cotton cultivar on tri-trophic interaction of *Gossypium hirsutum*, *Aphis gossypii*, and *Propylaea japonica*. Environmental Entomology 37: 29–37.
- Ge F & Ding YQ (1996) The population energy dynamics of predacious natural enemies and their pest control activity in

different cotton agro ecosystems. Acta Entomologica Sinica 39: 266–273 (in Chinese).

- Giles KL, Stockland R, Madden RD, Payton ME & Dillwith JW (2001) Preimaginal survival and development of *Coleomegilla maculata* and *Hippodamia convergens* (Coleoptera: Coccinellidae) reared on *Acyrthosiphon pisum*: effects of host plants. Environmental Entomology 30: 964–971.
- Hoover JK & Newman JA (2004) Tritrophic interactions in the context of climate change: a model of grasses, aphids, and their parasitoids. Global Change Biology 10: 1197–1208.
- Hu GF, Sun Z & Zhang XR (1994) The control effect of *Crysopa sinica* on the wheat cotton. GanSu Agricultural Science & Technology 11: 34 (in Chinese).
- IPCC (2007) Climate Change 2007: The Physical Science Basis: Contribution of Working Group I to the Fourth Assessment Report of the Intergovernmental Panel on Climate Change. Cambridge University Press, Cambridge, UK.
- Kaplan PB, Nepomniashchaya AM & Yazlovetskiy IG (1986) Fatty acid composition of predatory larvae of aphidophages and its dependence on nature of food. Entomological Obozr 2: 262–268.
- Li SM (2000) Manipulated technology of manual feeding *Chrysopa sinica* to control pests in cotton field. Agriculture & Technology 20: 41–42.
- Lindroth RL, Arteel GE & Kinney KK (1995) Responses of 3 saturniid species to paper birch grown under enriched CO<sub>2</sub> atmospheres. Functional Ecology 9: 306–311.
- Marcel G & Andreas E (2003) Effect of elevated CO<sub>2</sub> on development and larval food-plant preference in the butterfly, *Coenonympha pamphilus* (Lepidoptera, Satyridae). Global Change Biology 9: 74–83.
- Masters JG, Brown VK, Clark IP, Whittaker JB & Hollier JA (1998) Direct and indirect effects of climate change on insect herbivores: Auchenorrhyncha (Homoptera). Ecological Entomology 23: 45–52.
- Roth SK & Lindroth RL (1995) Elevated atmospheric CO<sub>2</sub> effects on phytochemistry, insect performance and insect parasitoid interactions. Global Change Biology 1: 173–182.
- Salt DT, Brook GL & Whittaker JB (1995) Elevated carbon dioxide affects leaf-miner performance and plant growth in docks (*Rumex* spp.). Global Change Biology 1: 153–156.
- Scriber JM (1982) The behavior and nutritional physiology of southern armyworm larvae as a function of plant species consumed in earlier instars. Entomologia Experimentalis et Applicata 31: 359–369.
- Stacey DA & Felowes ME (2002) Influence of elevated CO<sub>2</sub> on interspecific interactions at higher trophic levels. Ecological Entomology 23: 445–452.
- Stiling P, Cattell M, Moon DC, Rossi A, Hungate BA et al. (2002) Elevated CO<sub>2</sub> atmospheric lowers herbivore abundance, but increases leaf abscission rates. Global Change Biology 8: 658– 667.
- Su JW & Gao F (2007) Growth rate and anticipated longevity of *Chrysopa phyllochroma* Wesmael (Neuroptera: Chrysopidae) larvae feed on *Aphis gossypii* Glover. Applied Entomology and Zoology 42: 41–47.